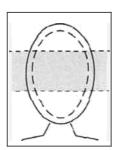
### Annexure - I

### **Acceptable Photograph Guide:**

- Photo should have full face (from top of hair to bottom on chin), The image shouldhave face prominently visible (80% of the image) with both ears visible.
- Able to fit into the template given below, with the eyes positioned in the shaded area.



- 1) Eyes open, center head within frame whereby the head races the camera directly. looking straight at camera. clearly visible and close to camera.
- 2) The background should be a plain white or off-white background
- 3) Photo should not be Blur/with dim/improper light/over exposed/shadows on face.
- 4) The photo-print should be clear undamaged (not torn, creased or marked)
- 5) Photo with Gaps/Hats, Mask and dark glasses not permitted.
- 6i No sunglasses or tinted spectacles, and no hair across the eyes.

Format: - jpg 8 bit.

Size: - Minimum 8 KB and maximum 50KB

Dimensions: - I 00(Width) x I 20(Height) pixel Only }.

### **Acceptable Signature Guide:**

- I) The applicant has to sign on white paper and with Black Ink pen and scan it as image
- II) Sign image should be horizontal and clearly visible.

Format :- jpg 8 bit.

Size :- Minimum 8KB and maximum 50KB

Dimensions :- 140(Width) x 60(Height) pixel only}.

### **Acceptable Photo ID Guide:**

- I) ID proof to be submitted should be clear readable and verifiable..
- II) Photo ld image should be horizontal and clearly visible.

Format :- jpg 8 bit,

Size :- Minimum 8KB and maximum 300KB

Dimensions: 400(width) x 420(Height) pixel only.

#### Note:-

Photo/Signature will be printed on the ID card. Admit card 'Hall ticket. Certificate etc . Please ensure that the Photo/Signature is clear end verifiable. If the image/s are unclear the application way be rejected by the institute.


## Annexure - II

# Sample of Phots/Signature/Photo ID


# 1) <u>Valid Photograph</u> - Sample




# Given below are Invalid Photograph - Sample



Distracting background / not centered



Distracting/Background shaw dozy/washed out colour/Pixelated



Looking away / Dark Glass/Tinted Glass



Hare across eyes/ Eyes ciosed




Faced Covered/looking away/across face/wearing cap



Face covered with mask/selfie/ phot with different postures/ Very Small image

## 2) <u>Valid Signature</u> - Sample



Given below are Invalid Signature - Sample



Signature not horizontal/inverted/very small image /dark background

## 3) Valid photo ID - Sample



## Invalid Photo ID - Sample



ID not clear/Very Small







\_\*\_

Compressed Image/Truncated ID